

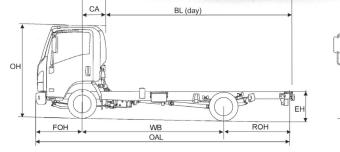
Chassis Cab

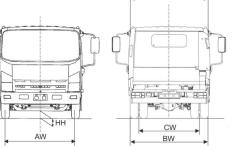


### specifications:

# Isuzu 'Forward' N75.190(E) 7.5T GVW / EURO VI-D (Easyshift transmission) 4x2 rigid







Axle weights (kg)					
UK standard vehicle plated weights (kg)	GVW		7500	7500	7500
	GTW	(Standard)	8250	8250	8250
	GTW	(Optional)	11000	11000	11000
UK Axle design weights (kg)	Front		3100	3100	3100
	Rear		5800	5800	5800
Weights (kg) Provisional					
Cab type			day	day	day
Vheelbase		WB	3365	3815	4475
Vehicle Mass Unladen		Front	1832	1870	1918
		Rear	1030	1024	1006
Total			2862	2894	2924
GVW			7500	7500	7500
Body & Payload Allowance			4638	4606	4576
Max. Permissible Trailer Weight			3500	3500	3500
Dimensions (mm)					
Overall Length		OAL	6040	6690	7870
Overhang - Front		FOH	1110	1110	1110
Overhang - Rear		ROH	1560	1760	2280
Cab Gap		СВ	170	170	170
C/L Front Axle to Rear of Cab		CA	550	550	550
Recommended Body Length		BL	4267	4876	6096
Chassis Frame Width			850	850	850
Recommended Body Width			2345	2345	2500
Recommended Maximum Body Width			2500*	2500*	2500
Cab Width		OW	2040	2040	2040
Overall Height (Unladen)		OH	2265	2265	2265
Chassis Height (Unladen)		EH	830	830	840
Minimum Road Clearance		HH	190	190	190
Track - Front		AW	1680	1680	1680
Track - Rear		CW	1650	1650	1650
Rear Axle Width		BW	2129	2129	2129

#### \*Wide mirror arms apply at extra cost.

1. Unladen weights excludes driver, fuel, AdBlue<sup>®</sup>. Includes spare wheel + carrier (Tolerance +/- 3%). 2. Body lengths are given as a guide only. Bodybuilders are responsible for ensuring all legal requirements are met. 3. Maximum body lengths are calculated to remain within the overhang ratio of 60% of the wheel base. Cab gaps may vary. 4. Isuzu Truck (UK) Ltd. shall have no liability whatsoever should the information supplied have incorrect data, descriptions or illustrations.

### N75.190(E) Mechanical Specification (standard equipment)

## FURO VI-D

Recirculating ball type with full integral

hydraulic power assistance. Tilt and

Speedometer with odometer & trip.

coolant temperature. Multi-information

servicing, emissions and fuel economy.

Rev counter. Fuel gauge. Engine

display provides information on

Combination stalk incorporating

headlamps, indicators, fog lamps,

Cruise control. Steering wheel horn.

washers and wipers, and exhaust brake.

Engine idle control. Headlamp levelling.

Engine quick warm up. Cigarette lighter.

Reverse warning, DPD, EVSC, ASR and

LDWS control. Electronic vehicle speed

limiter set at 56 mph (90 kph). First gear

lights. Kenwood DAB radio with Bluetooth

start. Economy mode. Hazard warning

Battery charge. Oil pressure. Low fuel.

Glow plug operation. High beam and

indicators. Park brake warning. Fuel/water

separator. Check engine. DPD operation.

Front and rear fog lights. Seatbelt warning.

Jack with a small selection of hand tools.

Engine overheat. AdBlue® level. EVSC,

LDWS, ABS, Exhaust brake operation.

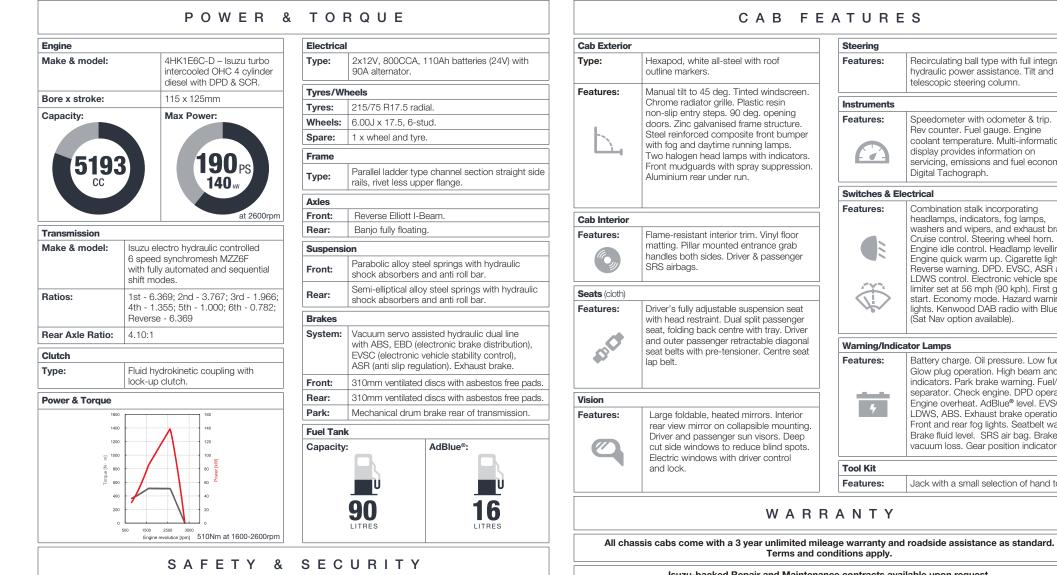
Brake fluid level. SRS air bag. Brake

vacuum loss. Gear position indicator.

(Sat Nav option available).

Digital Tachograph.

telescopic steering column.



Isuzu-backed Repair and Maintenance contracts available upon request.

Steering

Features:

Instruments

Switches & Electrical

Warning/Indicator Lamps

Features:

Features:

Features:

- 10 million

4

**Tool Kit** 

Features:

For further information please contact vour local dealer or phone us direct:



01707 282930 | www.isuzutruck.co.uk

Complies with ECE-R29 cab strength standard.

Central locking with remote keyless entry and immobiliser.

Utilizes stereo camera system to reduce collision damage.

Stereo camera monitor, alerts driver with a warning buzzer and LCD monitor.

R29 cab strength:

Lane departure warning system:

Advanced Emergency Braking

Central locking:

System (AEBS):