

Chassis Cab

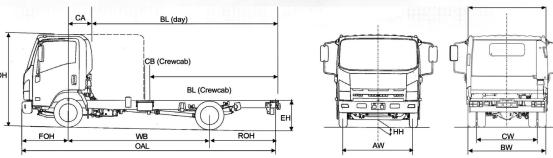


specifications:

Isuzu 'Forward' N75.190 Crewcab 7.5T GVW / EURO VI-D

(Manual transmission) 4x2 rigid crewcab





| Axle weights (kg) | | |
|-----------------------------|----------------|-------|
| UK standard vehicle plated | GVW | 7500 |
| weights (kg) | GTW (Standard) | 8250 |
| | GTW (Optional) | 11000 |
| UK Axle design weights (kg) | Front | 3100 |
| | Rear | 5800 |

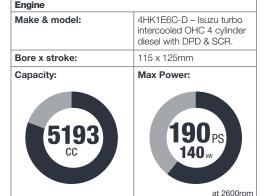
| Weights (kg) Provisional | | |
|---------------------------------|-------|---------|
| Cab type | | crewcab |
| Wheelbase | WB | 4475 |
| Vehicle Mass Unladen | Front | 2090 |
| | Rear | 1095 |
| Total | | 3185 |
| GVW | | 7500 |
| Body & Payload Allowance | | 4315 |
| Max. Permissible Trailer Weight | | 3500 |

| Dimensions (mm) | | |
|--------------------------------|-----|------|
| Overall Length | OAL | 7870 |
| Overhang - Front | FOH | 1110 |
| Overhang - Rear | ROH | 2280 |
| Cab Gap | CB | 71 |
| C/L Front Axle to Rear of Cab | CA | 1564 |
| Recommended Body Length | BL | 5029 |
| Chassis Frame Width | | 850 |
| Recommended Body Width | | 2500 |
| Recommended Maximum Body Width | | 2500 |
| Cab Width | OW | 2040 |
| Overall Height (Unladen) | OH | 2260 |
| Chassis Height (Unladen) | EH | 840 |
| Minimum Road Clearance | HH | 190 |
| Track - Front | AW | 1680 |
| Track - Rear | CW | 1650 |
| Rear Axle Width | BW | 2129 |

^{1.} Unladen weights excludes driver, fuel, AdBlue®. Includes spare wheel + carrier (Tolerance +/- 3%). 2. Body lengths are given as a guide only. Bodybuilders are responsible for ensuring all legal requirements are met. 3. Maximum body lengths are calculated to remain within the overhang ratio of 60% of the wheel base. Cab gaps may vary. 4. Isuzu Truck (UK) Ltd. shall have no liability whatsoever should the information supplied have incorrect data, descriptions or illustrations.

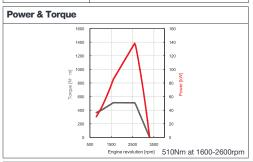
N75.190 Crewcab Mechanical Specification (standard equipment)

POWER & TORQUE



| Transmission | | |
|------------------|---|--|
| Make & model: | Isuzu 6 speed manual synchromesh MZZ6F with overdrive. | |
| Ratios: | 1st - 6.369; 2nd - 3.767; 3rd - 1.966; 4th - 1.355; 5th - 1.000; 6th - 0.782; Reverse - 6.369 | |
| Rear Axle Ratio: | 4.10:1 | |

| Clutch | |
|--------|--|
| Type: | 325mm diaphragm type with hydraulic actuation. |



| Electrical | | |
|------------|---|--|
| Type: | 2x12V, 800CCA, 110Ah batteries (24V) with 90A alternator. | |
| Tyres/WI | neels | |
| Tyres: | 215/75 R17.5 radial. | |
| Wheels: | 6.00J x 17.5, 6-stud. | |
| Spare: | 1 x wheel and tyre. | |
| Frame | | |
| Type: | Parallel ladder type channel section straight side rails, riveted upper flange. | |
| Axles | | |
| Front: | Reverse Elliott I-Beam. | |
| Rear: | Banjo fully floating. | |
| Suspension | | |
| Front: | Parabolic alloy steel springs with hydraulic | |

| Rear: | shock absorbers and anti roll bar. |
|---------|--|
| Brakes | |
| System: | Vacuum servo assisted hydraulic dual line with ABS, EBD (electronic brake distribution), EVSC (electronic vehicle stability control), ASR (anti slip regulation). Exhaust brake. |
| Front: | 310mm ventilated discs with asbestos free pads. |
| Rear: | 310mm ventilated discs with asbestos free pads. |
| Park: | Mechanical drum brake rear of transmission. |
| | - |

shock absorbers and anti roll bar.

Semi-elliptical alloy steel springs with hydraulic



SAFETY & SECURITY

Rear:

| R29 cab strength: Complies with ECE-R29 cab strength standard. | | |
|--|--|--|
| Central locking: | Central locking with remote keyless entry and immobiliser. | |
| Lane departure warning system: Stereo camera monitor, alerts driver with a warning buzzer and LCD monitor. | | |
| Advanced Emergency Braking System (AEBS): | Utilizes stereo camera system to reduce collision damage. | |

CAB FEATURES

| Cab Exterior | |
|--------------|--|
| Туре: | Hexapod, white all-steel crewcab with roof outline markers and floor access hatches. |
| Features: | Semi-fixed cab. Tinted windscreen. Chrome radiator grille. Plastic resin non-slip entry steps. 90 deg. opening front doors. Two rear opening doors with fixed steel entrance steps. Zinc |

with fixed steel entrance steps. Zinc galvanised frame structure. Steel reinforced composite front bumper with fog and daytime running lamps. Two halogen head lamps with indicators. Front mudguards with spray suppression. Aluminium rear under run.

Cab Interior

Features:



Flame-resistant interior trim. Vinyl floor matting. Front and rear pillar mounted entrance grab handles (driver and passenger). Driver & passenger SRS airbags.

Seats (cloth)

Features:



Driver's fully adjustable seat with head restraint. Dual split passenger seat, folding back centre with tray. Front cab: driver and outer passenger retractable diagonal seat belts with pre-tensioner. Centre seat lap belt. Rear cab: bench seat for four passengers. Two retractable diagonal outer seatbelts; two centre seat lap belts.

Vision

Features:



Large foldable, heated mirrors, Interior rear view mirror on collapsible mounting. Driver and passenger sun visors. Deep cut side windows to reduce blind spots. Electric windows front and rear with driver control and lock.

Steering

Features:

Recirculating ball type with full integral hydraulic power assistance. Tilt and telescopic steering column.

Instruments

Features:



Speedometer with odometer & trip. Rev counter. Fuel gauge. Engine coolant temperature. Multi-information display provides information on servicing, emissions and fuel economy. Digital Tachograph.

Switches & Electrical

Features:



Combination stalk incorporating headlamps, indicators, fog lamps, washers and wipers, and exhaust brake. Steering wheel horn. Engine idle control. Headlamp levelling. Engine quick warm up. Cigarette lighter. Reverse warning. DPD. EVSC, ASR and LDWS control. Electronic vehicle speed limiter set at 56 mph (90 kph). Hazard warning lights. Interior lamp front and rear. Kenwood DAB radio with Bluetooth (Sat Nav option available).

Warning/Indicator Lamps

Features:



Battery charge. Oil pressure. Low fuel. Glow plug operation. High beam and indicators. Park brake warning. Fuel/water separator. Check engine. DPD operation. Engine overheat. AdBlue® level. EVSC, LDWS, ABS, Exhaust brake operation. Front and rear fog lights. Seatbelt warning. Brake fluid level. SRS air bag. Brake vacuum loss.

Tool Kit

Features:

Jack with a small selection of hand tools.

WARRANTY

All chassis cabs come with a 3 year unlimited mileage warranty and roadside assistance as standard. Terms and conditions apply.

Isuzu-backed Repair and Maintenance contracts available upon request.

For further information please contact vour local dealer or phone us direct:









01707 282930 | www.isuzutruck.co.uk