

Chassis Cab

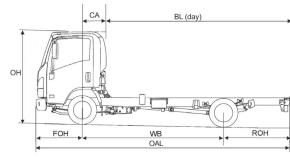


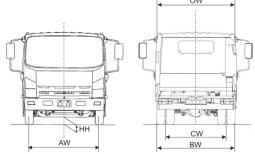
### specifications:

# Isuzu 'Forward' N65.150(E) 6.5T GVW / EURO VI-D (Easyshift transmission) 4x2 rigid



EH





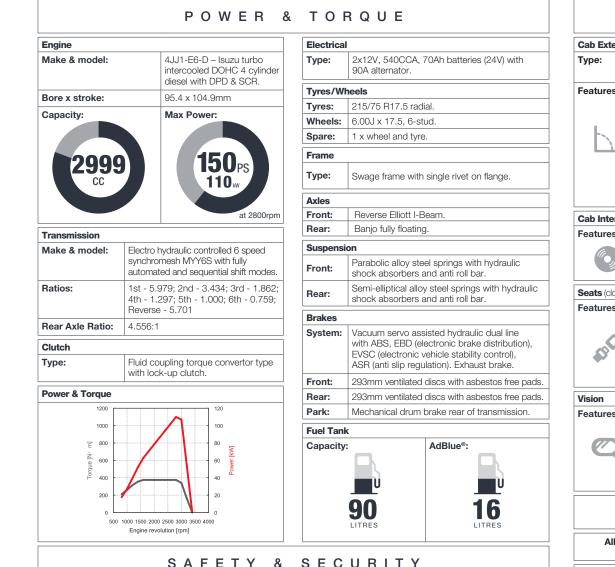
Axle weights (kg)		
UK standard vehicle plated weights (kg)	GVW	6500
	GTW (Standard)	8250
	GTW (Optional)	10000
UK Axle design weights (kg)	Front	3100
	Rear	4600
Weights (kg) Provisional		
Cab type		day
Wheelbase	WB	3395
Vehicle Mass Unladen	Front	1658
	Rear	856
Total		2514
GVW		6500
Body & Payload Allowance		3986
Max. Permissible Trailer Weight		3500
Dimensions (mm)		
Overall Length	OAL	6100
Overhang - Front	FOH	1110
Overhang - Rear	ROH	1595
Cab Gap	CB	157
C/L Front Axle to Rear of Cab	CA	573
Recommended Body Length	BL	4267
Chassis Frame Width		750
Recommended Body Width		2286
Recommended Maximum Body Width		2500*
Cab Width	OW	2040
Overall Height (Unladen)	OH	2230
Chassis Height (Unladen)	EH	740
Minimum Road Clearance	HH	175
Track - Front	AW	1680
Track - Rear	CW	1525
Rear Axle Width	BW	2040

#### \*Wide mirror arms apply at extra cost.

1. Unladen weights excludes driver, fuel, AdBlue<sup>®</sup>. Includes spare wheel + carrier (Tolerance +/- 3%). 2. Body lengths are given as a guide only. Bodybuilders are responsible for ensuring all legal requirements are met. 3. Maximum body lengths are calculated to remain within the overhang ratio of 60% of the wheel base. Cab gaps may vary. 4. Isuzu Truck (UK) Ltd. shall have no liability whatsoever should the information supplied have incorrect data, descriptions or illustrations.

### N65.150(E) Mechanical Specification (standard equipment)

## EURO VI-D



#### CAB FEATURES Cab Exterior Steering Hexapod, white all-steel with roof Features: Recirculating ball type with full integral outline markers. hydraulic power assistance. Tilt and telescopic steering column. Features: Manual tilt to 45 deg. Tinted windscreen. Chrome radiator grille. Plastic resin Instruments non-slip entry steps. 90 dea. openina Speedometer with odometer & trip. Features: doors. Zinc galvanised frame structure. Rev counter. Fuel gauge. Engine Steel reinforced composite front bumper coolant temperature. Multi-information with fog and daytime running lamps. display provides information on Two halogen head lamps with indicators. . servicing, emissions and fuel economy. Front mudguards with spray suppression. Digital Tachograph. Aluminium rear under run. Switches & Electrical Features: Combination stalk incorporating Cab Interior headlamps, indicators, fog lamps, washers and wipers, and exhaust brake. Steering Features: Flame-resistant interior trim. Vinvl floor wheel horn. Engine idle control. Headlamp matting. Pillar mounted entrance grab levelling. Engine quick warm up. Cigarette handles both sides. Driver & passenger lighter. Reverse warning. DPD. EVSC, SRS airbags. ASR and LDWS control. Electronic vehicle speed limiter set at 56 mph (90 kph). Seats (cloth) First gear start. Economy mode. Hazard warning lights. Kenwood DAB Radio with Features: Driver's fully adjustable suspension seat Bluetooth (Sat Nav option available). with head restraint. Dual split passenger seat, folding back centre with tray. Driver and outer passenger retractable diagonal Warning/Indicator Lamps seat belts with pre-tensioner. Centre seat Features: Battery charge. Oil pressure. Low fuel. lap belt Glow plug operation. High beam and indicators. Park brake warning. Fuel/water separator. Check engine. DPD operation. Engine overheat, AdBlue® level, EVSC, LDWS, ABS. Exhaust brake operation. Features: Large foldable, heated mirrors, Interior Front and rear fog lights. Seatbelt warning. rear view mirror on collapsible mounting. Driver and passenger sun visors. Deep Brake fluid level. SRS air bag. Brake vacuum loss. Gear position indicator. cut side windows to reduce blind spots. Electric windows with driver control and lock. **Tool Kit** Features: Jack with a small selection of hand tools. WARRANTY All chassis cabs come with a 3 year unlimited mileage warranty and roadside assistance as standard. Terms and conditions apply.

Isuzu-backed Repair and Maintenance contracts available upon request.

For further information please contact your local dealer or phone us direct:



01707 282930 | www.isuzutruck.co.uk

N65.150(E) spec sheet: 19968

Lane departure warning system:

Advanced Emergency Braking

R29 cab strength:

Central locking:

System (AEBS):

Complies with ECE-R29 cab strength standard.

Central locking with remote keyless entry and immobiliser.

Utilizes stereo camera system to reduce collision damage.

Stereo camera monitor, alerts driver with a warning buzzer and LCD monitor.