

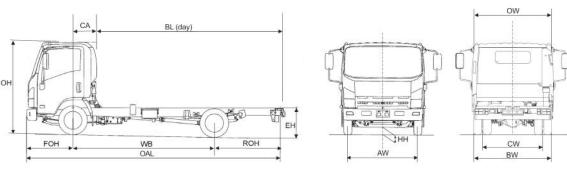
Chassis Cab



specifications:

Isuzu 'Forward' N55.150 5.5T GVW / EURO VI-D 4x2 rigid chassis with wide cab





Axle weights (kg)		
UK standard vehicle plated weights (kg)	GVW	5500
	GTW (Standard)	8250
	GTW (Optional)	9000
UK Axle design weights (kg)	Front	2100
	Rear	3980

Weights (kg)		
Cab type		day
Wheelbase	WB	3395
Vehicle Mass Unladen	Front	1650
	Rear	770
Total		2420
GVW		5500
Body & Payload Allowance		3080
Max. Permissible Trailer Weight		3500

OAL	6100
FOH	1110
ROH	1595
CB	157
CA	573
BL	4267
	750
	2170
	2345*
OW	2040
OH	2220
EH	735
HH	165
AW	1680
CW	1485
BW	2040
	FOH ROH CB CA BL OW OH EH HH AW CW


*Wide mirror arms apply at extra cost.

1. Unladen weights excludes driver, fuel, AdBlue®. Includes spare wheel + carrier (Tolerance +/- 3%). 2. Body lengths are given as a guide only. Bodybuilders are responsible for ensuring all legal requirements are met. 3. Maximum body lengths are calculated to remain within the overhang ratio of 60% of the wheel base. Cab gaps may vary. 4. Isuzu Truck (UK) Ltd. shall have no liability whatsoever should the information supplied have incorrect data, descriptions or illustrations.

EURO VI-D

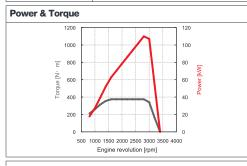
POWER & TORQUE

at 2800rpm



Transmission	
Make & model:	Isuzu 5 speed manual synchromesh MYY5A with overdrive.
Ratios:	1st - 5.315; 2nd - 2.908; 3rd - 1.558; 4th - 1.000; 5th - 0.721; Reverse - 5.068
Rear Axle Ratio:	4.300:1

Clutch	
Type:	300mm diaphragm type with hydraulic actuation.



Гуре:	2x12V, 540CCA, 70Ah batteries (24V) with
i ype.	50A alternator.
	1
Tyres/WI	heels
Tyres:	205/75 R16 radial.
Wheels:	5.50J x 16, 5-stud.
Spare:	1 x wheel and tyre.
Frame	
Туре:	Swage frame with single rivet on flange.
Axles	
Front:	Reverse Elliott I-Beam.
Rear:	Banjo fully floating.

Rear:	Semi-elliptical alloy steel springs with hydraulic shock absorbers and anti roll bar.	
Brakes		
Diakes		
System:	Vacuum servo assisted hydraulic dual line with ABS, EBD (electronic brake distribution), EVSC (electronic vehicle stability control), ASR (anti slip regulation). Exhaust brake.	
Front:	293mm ventilated discs with asbestos free pads.	

shock absorbers and anti roll bar.

Semi-elliptical alloy steel springs with hydraulic



SAFETY & SECURITY

R29 cab strength:	Complies with ECE-R29 cab strength standard.
Central locking:	Central locking with remote keyless entry and immobiliser.
Lane departure warning system:	Stereo camera monitor, alerts driver with a warning buzzer and LCD monitor.
Advanced Emergency Braking System (AEBS):	Utilizes stereo camera system to reduce collision damage.

CAB FEATURES

Cab Exterior	
Туре:	Hexapod, white all-steel with roof outline markers.
Features:	Manual tilt to 45 deg. Tinted windscreen. Chrome radiator grille. Plastic resin non-slip entry steps. 90 deg. opening doors. Zinc galvanised frame structure. Steel reinforced composite front bumper with fog and daytime running lamps. Two halogen head lamps with indicators. Front mudguards with spray suppression. Aluminium rear under run.

Features:



Flame-resistant interior trim. Vinyl floor matting. Pillar mounted entrance grab handles both sides. Driver & passenger SRS airbags.

Seats (cloth)

Features:



Driver's fully adjustable suspension seat with head restraint. Dual split passenger seat, folding back centre with tray. Driver and outer passenger retractable diagonal seat belts with pre-tensioner. Centre seat lap belt.

Vision

Features:



Large foldable, heated mirrors. Interior rear view mirror on collapsible mounting. Driver and passenger sun visors. Deep cut side windows to reduce blind spots. Electric windows with driver control and lock.

Steering

Features:

Recirculating ball type with full integral hydraulic power assistance. Tilt and telescopic steering column.

Instruments

Features:



Speedometer with odometer & trip. Rev counter. Fuel gauge. Engine coolant temperature. Multi-information display provides information on servicing, emissions and fuel economy. Digital Tachograph.

Switches & Electrical

Features:



Combination stalk incorporating headlamps, indicators, fog lamps, washers and wipers, and exhaust brake. Steering wheel horn. Engine idle control. Headlamp levelling. Engine quick warm up. Cigarette lighter. Reverse warning. DPD. EVSC, ASR and LDWS control. Electronic vehicle speed limiter set at 56 mph (90 kph). Hazard warning lights. Kenwood DAB Radio with Bluetooth (Sat Nav option available).

Warning/Indicator Lamps

Features:



Battery charge. Oil pressure. Low fuel. Glow plug operation. High beam and indicators. Park brake warning. Fuel/water separator. Check engine. DPD operation. Engine overheat. AdBlue® level. EVSC, LDWS, ABS. Exhaust brake operation. Front and rear fog lights. Seatbelt warning. Brake fluid level. SRS air bag. Brake vacuum loss.

Tool Kit

Features:

Jack with a small selection of hand tools.

WARRANTY

All chassis cabs come with a 3 year unlimited mileage warranty and roadside assistance as standard. Terms and conditions apply.

Isuzu-backed Repair and Maintenance contracts available upon request.

For further information please contact your local dealer or phone us direct:







01707 282930 | www.isuzutruck.co.uk